

CONTENTS

COMPANY	04
60 YEARS BETONBAU	08
RANGE OF PRODUCTS	08
METAL MEETS CONCRETE	10
PERSONAL PROTECTION CONCEPT	12
COMPLIANCE WITH STANDARDS	14
GRITEC STATIONS	16
COMPACT SWITCHGEAR	18
TRANSFORMER COMPACT STATIONS	20
BETONBAU GROUP	22



COMPANY

INDIVIDUALLY EQUIPPED. FULL OF INNOVATIONS. IDEALLY PACKED.



YOUR POWER SUPPLY IS ENSURED WITH OUR PRODUCTS AND SOLUTIONS

EXPERIENCE

Betonbau is an expert in the development, production and distribution of technical buildings consisting of modules made of reinforced concrete that are used in many sectors of public and industrial infrastructure. The product range is from small, non-walk-in compact stations up to large walk-in able in different structural and technical expan-

CUSTOMIZED PRODUCTS

prepared itself for the future of mobility, setting overall concept for a charging infrastructure for electrical buses and other municipal vehicles.

INDIVIDUAL SOLUTIONS

Gritec compact stations were developed especially for use on an international stage and meet not only market specific, but also customized require-

COMPETENCE AND NETWORKING

The core competencies in energy and utilities soluanteeing additional milestones for future growth.








SPECIALIST FOR SUBSTATIONS, SYSTEM INTEGRATION AND **TECHNICAL BUILDINGS**

TRANSFORMER COMPACT STATIONS MADE OF STAINLESS STEEL





UVex

DELIVERY OF PRE-ASSEMBLED SOLUTIONS FOR CHARGING **INFRASTRUCTURE OF** ELECTRIC BUSES

OVER 60 YEARS OF EXPERIENCE IN CONCRETE



FROM A SIMPLE STRUCTURE TO A CUSTOM BUILDING

Betonbau products meet the high requirements in terms of the safety and quality of technical buildings for utilities. They are based on more than 55 years of practical experience and provide many advantages to our customers.





Monolithic design, i.e. made without joints and therefore extremely robust and highly durable.

BENEFITS AT A GLANCE

CUSTOMIZED PRODUCTS

In our factories, we produce and assemble technical buildings with more than 50 standard floor plan dimensions as well as numerous solutions tailored to our customers' needs. The units are fitted out in the factory with the technology according to customer's specifications.

ECONOMIC VIABILITY

- + High quality and meticulous craftsmanship ensure long service life.
- Configuration options as a result of the modular design of the products
- Time saving thanks to competent consultation and sound industry competence

COMPLIANCE WITH REGULATIONS AND STANDARDS

All the technical buildings and components from Betonbau meet the requirements of relevant technical rules and regulations.

RANGE OF PRODUCTS

WE DELIVER TECHNICAL BUILDINGS TAILORED EXACTLY TO YOUR SPECIFICATIONS IN ANY REQUESTED CONFIGURATION LEVEL.



PRODUCT PROGRAM





GAS SUPPLY

ELECTRICITY SUPPLY

- Walk-in-type substations

- Substations, partially or completely below ground level





SPECIAL & LARGE BUILDINGS

- Multi-storey building
- arranged in rows on any side
- Building block principle
- Turnkey concepts
- Variable building designs
- Planning and consultation

- TELECOMMUNICATION - Security against break-ins
- Fire protection class F90 DIN
- Ventilation and air
- conditioning tested
- Electrical fittings on request
- Pre-construction drawings
- Sound insulation value for

- Facade designs on request

- Complies with standard IEC





- Large measuring stations - Gas compressing plants - Gas tank depot combination

- Sound insulation value for - Fire protection class F90 DIN



WATER SUPPLY

- Pump stations
- Wellhead buildings
- Operational buildings
- Pressure booster stations
- Pump stations below ground level





RAILWAY TECHNOLOGY BUILDINGS

- Security against break-ins
- Ventilation and air conditioning on request
- Pre-construction drawings
- Facade designs on request

METAL MEETS CONCRETE

DOORS AND VENTILATION ELEMENTS MADE BY BETONBAU

Sure, your building needs an entrance. Or several. Whether single- or double-winged, according to standard size or custom-made – the door to success is an eye for detail. That's why we manufacture all metal components such as doors and ventilation elements ourselves.



- Ventilation elements and doors made of aluminum, high-strength and weather-resistant material; surface silver anodized E6 EV1
- Ventilation elements and doors with sound insulation according to technical instructions for protection against noise on request
- Doors with internal hinges; possible resistance classes RC2 or RC3 according to DIN EN 1627:2011
- Mechanical or electronic multi-point lock with emergency exit function according to DIN EN 179
- Innovative access systems (card reading unit, finger sensor, electronic combination lock)
- Of course, we supply and install all conventional standard doors and ventilation systems (steel, stainless steel, plastic).

OPTIONALLY WITH POWDER COATING OR LACQUER FIN-ISH IN A RAL COLOR OF YOUR CHOICE



PAGE 11



All doors and ventilation openings are manufactured inhouse and made to measure

PERSONAL PROTECTION CONCEPT

MAXIMUM SAFETY FOR THE PUBLIC AND FOR THE OPERATING STAFF



Internal arc fault test arrangement according to IAC-A 20 kA 1s for protection of operating staff

Especially if your substation is located in public areas, it is mandatory to follow a reliable personal protection concept. This concept must ensure the safety of passers-by and the operating staff alike.


Betonbau's specially developed personal protection concept provides protection against all eventualities and compliance with all safety-related standards. This means that your substation can be operated easily and safely in any location.

The safety-related requirements that our products meet include i. a.:

- + Internal arc fault resistance
- Protection against electric shock (IEC 60529)
- Electromagnetic compatibility (EMC)
- For more details on compliance with standards, please refer to page 14




Compact Substation in public area for supplying electricity to a charging point



Internal arc fault test arrangement according to IAC-B 20 kA 1s for protection of the public

PRODUCTS TESTED AND MANUFACTURED IN COMPLIANCE WITH RELEVANT STANDARDS IS OUR BENCHMARK

COMPLIANCE WITH STANDARDS



In addition to avoiding personal injury, a basic factor in preserving the value of your installed technology is the generally standard-compliant design and testing of your transformer substation.

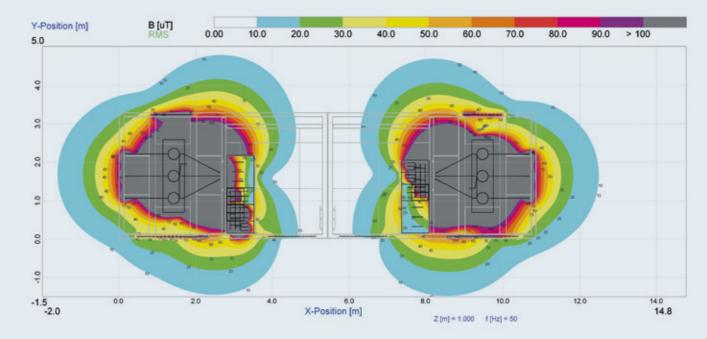
Betonbau manufactures according to the relevant German, European and international standards, directives and legal regulations.

antees full compliance with all mentioned regulations.

COMPLIANCE ACCORDING TO IEC62271-202

- Minimum degree of protection IP 23 D optionally: IP 34 D or IP 44 D according to IEC 60529
- Internal Arc Classification
 IAC-AB 20 kA 1s
- Temperature rise tests and temperature classes according to IEC 62271-202
- Electromagnetic capability (EMC)
 according to DIN CLC/TR 62271-208
- Further tests according to national requirements are available upon request

PRODUCTS TESTED AND MANUFACTURED IN COMPLIANCE WITH RELEVANT STANDARDS IS OUR BENCHMARK



Magnetic field lines of an EMC calculation



Conducting an EMC measurement

GRITEC STATIONS

IN STAINLESS STEEL AND HYBRID DESIGN

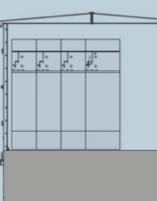
. 1000

DUE TO THE MODULAR DESIGN OF THE GRITEC SUBSTATIONS WE ARE ABLE TO RESPOND TO YOUR NEEDS - EXACTLY TO YOUR SPECIFICATIONS AND ACCOUNTING FOR THE CONDITIONS ON SITE.

- Modular design
- + Efficient room climatic characteristics
- + Climate proof under year round conditions
- + Enclosure maintenance-friendly
- + Low transport weight and low trans-

- Delivery incl. electrical fittings according to
- Degree of protection IP 34D acc.

ENCLOSURE MADE OF STAINLESS STEEL WITHOUT CELLAR



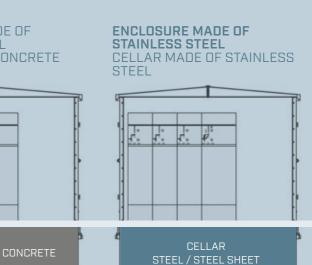
HYBRID STATION ENCLOSURE MADE OF STAINLESS STEEL

CABLE CELLAR CONCRETE



HYBRID CELLAR CONCRETE

Application	Application	Application
Installation above ground	Cable cellar semi-underground	Cable cellar semi-underground
Transformer substation for	Transformer substation for use	Transformer substation for use
use in industrial areas and for	in local networks and industrial	in local networks and industrial
temporary use	areas	areas
For use on rocky ground and at high groundwater level	For use on normal and solid ground / non-contaminated soil	For use on normal and solid ground / non-contaminated soil
Empty weight type 1000 kVA	Empty weight type 1000 kVA	Empty weight type 1000 kVA
approx. 1400 kg	approx. 5000 kg	approx. 1400 kg
Foundation concrete strip	Foundation	Foundation
Foundation or concrete slab	Bed of sand or gravel	Bed of sand or gravel





COMPACT SWITCHGEAR ENCLOSURE

FOR THE SAFE SWITCHING OF MEDIUM VOLTAGE

 FRONT VIEW
 FRONT VIEW

MCS21211-24S
 FRONT VIEW

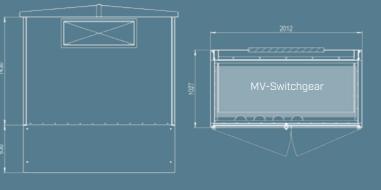
Image: state state

ТҮРЕ	MAXIMUM MV SWITCHGEAR CONFIGURATION	MAXIMUM TRANS- FORMER OUTPUT	MAXIMUM LV SWITCHGEAR DIMENSIONS	TEMPERATURE CLASS	IAC CLASSIFICATION
MCS1211-24S	3 panels W=1000 mm H=1400 mm				IAC-AB20kA-1s
MCS2111-24S	5 panels W=1900 mm H=1400 mm				IAC-AB20kA-1s



REAR VIEW


TOP VIEW



TRANSFORMER COMPACT STATION 630 KVA

TRANSFORMER COMPACT STATION 1000 KVA

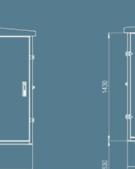
FOR THE SAFE POWER DISTRIBUTION OF LOW OUTPUT



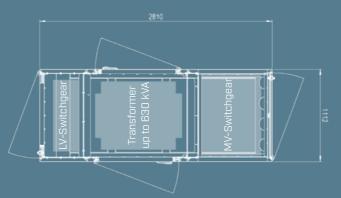
FOR THE SAFE POWER DISTRIBUTION OF HIGH OUTPUT

VIEW MV SIDE

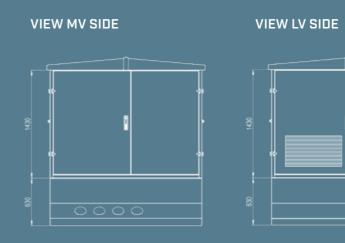







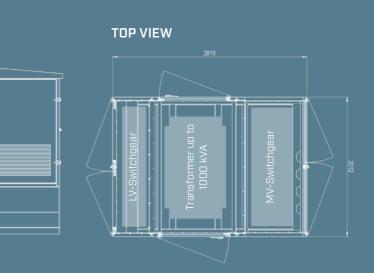


ТҮРЕ	MAXIMUM MV SWITCHGEAR CONFIGURATION	MAXIMUM TRANS- FORMER OUTPUT	MAXIMUM LV SWITCHGEAR DIMENSIONS	TEMPERATURE CLASS	IAC CLASSIFICATION
MCS1229-24S	3 panels W=1000 mm H=1400 mm	630 kVA	W=1000 mm D=475 mm H=1400 mm	20	IAC-AB20kA-1s



ТҮРЕ	MAXIMUM MV SWITCHGEAR CONFIGURATION	MAXIMUM TRANS- FORMER OUTPUT	MAXIMUM LV SWITCHGEAR DIMENSIONS	TEMPERATURE CLASS	IAC CLASSIFICATION
MCS2129-24S	5 panels W=1900 mm H=1400 mm	1000 kVA	W=1900 mm D=475 mm H=1400 mm	20	IAC-AB20kA-1s





BETONBAU GROUP



60 YEARS OF EXPERIENCE IN CONCRETE

The company betonbau was founded in 1963 in Waghäusel, Germany. Thanks to continuous growth of the business, four additional plants were built in Germany plus one in Prague (Czech Republic).



WAGHÄUSEL



<ÖSCHING



BOCKEN



SCHKEUDIT

These facilities form the Betonbau Group, producing more than 10,000 individual concrete modules per year with a staff of approx. 1.100 employees and using state-of-the-art production equipment.



PRAGUE



www.betonbau.com